

For more information visit: http://kanehealth.com

http://kanehealth.com /Pages/Flu.aspx

Weekly Influenza Surveillance Summary

WEEK 40: Oct 2 - Oct 8, 2022

October 17, 2022

Overview

Influenza surveillance for Kane County Health Department includes the collection of data from hospital emergency rooms, laboratories, and public schools. Our participants have reported the following aggregate measures:

- Among four reporting hospital emergency rooms, 7.9% of visits were for influenza-like illness (ILI).¹
- During Week 1, 4 labs reported that 16 of 537 (3.0%) specimens tested for influenza were positive.²
- **The ILI absenteeism rate for public schools in Kane County is not being reported this year due to similar symptoms for both ILI and COVID-like illness.
- As of the week ending October 8, there have been 0 influenzarelated ICU admission reported to the health department.
- To date, 0 outbreaks of influenza have been reported in Long-Term Care/Assisted Living facilities in Kane County.

¹Influenza-like illness (ILI) is defined as fever > 100°F with cough or sore throat without other known cause

²Rapid influenza testing cannot distinguish influenza infections caused by novel influenza A viruses. The sensitivity of this type of testing has been shown to range between 20-100% for seasonal influenza viruses. A negative result does not exclude influenza virus infection.

*All data are provisional

Emergency Room Visits

During Week 40, 7.9% of reported hospital emergency room visits were for influenza-like illness (ILI).¹

Each week, data for the 2022-23 season will be presented with data from the previous flu seasons to show the trend of ER visits for ILI over time.

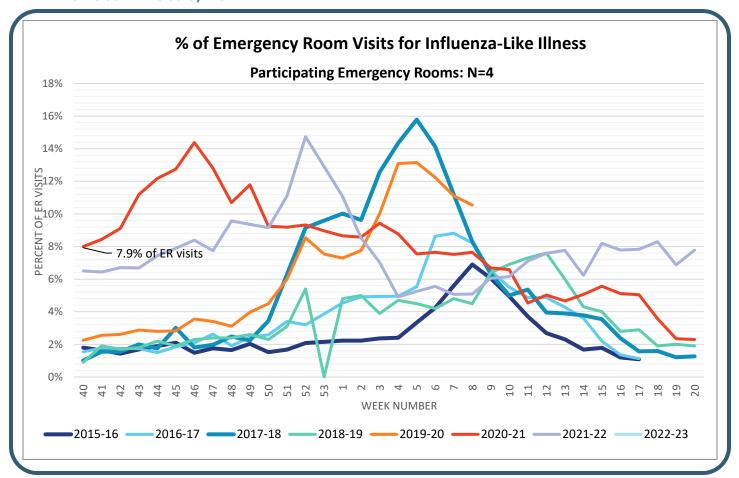
Visits for influenza-like illness to reporting emergency rooms during Week 40 had the following age distribution:

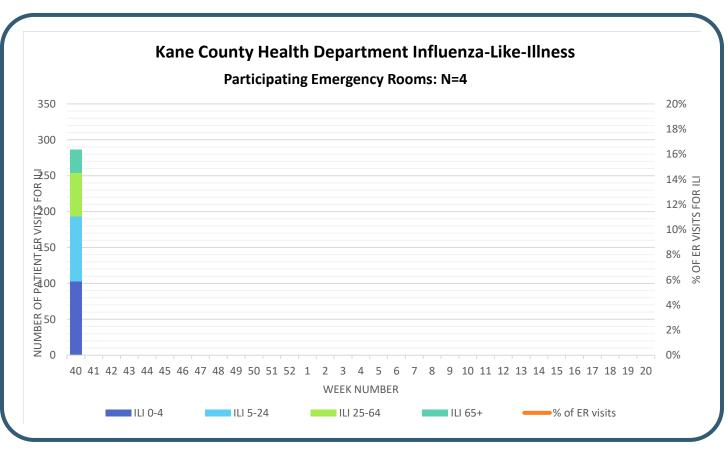
0-4 years: 36.0% of all ILI visits
5-24 years: 31.5% of all ILI visits
25-64 years: 21.3% of all ILI visits
65+ years: 11.2% of all ILI visits

Throughout the season, KCHD will provide updated information on the total number of people visiting the emergency room for ILI, and what age groups make up those visits.

¹Influenza-like illness (ILI) is defined as fever > 100°F with cough or sore throat without other known cause

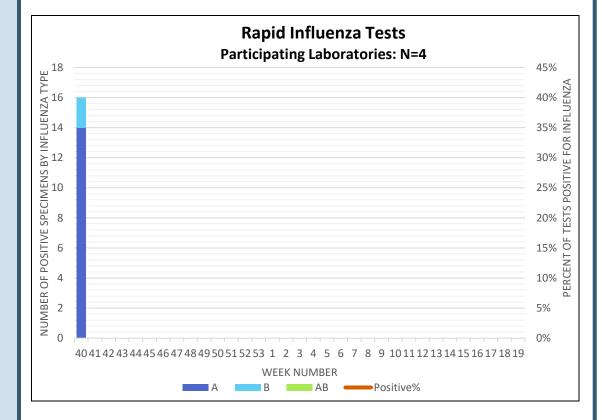
^{*}All data are provisional





Laboratory Tests

Kane County Labs (4)	Week: 40		Season Total	
	Number	Percent	Number	Percent
Specimens Tested	537		537	
Specimens Positive	16	3.0%	16	3.0%
Positive Specimens by Type				
Influenza A	14	87.5%	14	87.5%
Influenza B	2	12.5%	2	12.5%
Influenza AB	0	0.0%	0	0.0%
Unknown	0	0.0%	0	0.0%



Rapid influenza testing cannot distinguish influenza infections caused by novel influenza A viruses. The sensitivity of this type of testing has been shown to range between 20-100% for seasonal influenza viruses. A negative result does not exclude influenza virus infection.

*All data are provisional

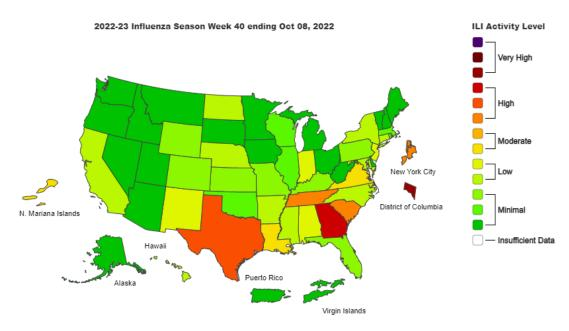
Student Absenteeism

The ILI absenteeism rate for public schools in Kane County is not being reported this year due to similar symptoms for both ILI and COVID-like illness.

Influenza-like illness (ILI) is defined as fever > 100 °F with cough or sore throat without other known cause.

*All data are provisional





https://www.cdc.gov/flu/weekly/usmap.htm

No Activity: No laboratory-confirmed cases of influenza and no reported increase in the number of cases of ILI.

Sporadic: Small numbers of laboratory-confirmed influenza cases or a single laboratory-confirmed influenza outbreak

has been reported, but there is no increase in cases of ILI.

Local: Outbreaks of influenza or increases in ILI cases and recent laboratory-confirmed influenza in a single region

of the state.

Regional: Outbreaks of influenza or increases in ILI and recent laboratory confirmed influenza in at least two but less

than half the regions of the state with recent laboratory evidence of influenza in those regions.

Widespread: Outbreaks of influenza or increases in ILI cases and recent laboratory-confirmed influenza in at least half the

regions of the state with recent laboratory evidence of influenza in the state.

Additional Resources:

Kane County Health Department Influenza Website

CDC Influenza Website

Illinois Department of Public Health Website

Northern Illinois Public Health Consortium: Flu Resources for Public Health Communicators